# **ENVELOPE SIZES**

# **Commercial Style (Regular)**

Sizes		Carton Pack
No. <b>6</b> 1/4	<b>3</b> 9/16 x <b>6</b>	5M
No. <b>6</b> 3/4	<b>3</b> 5/8 x <b>6</b> 1/2	5M
No. 7	<b>3</b> 3/4 x <b>6</b> 3/4	5M
No. <b>7</b> 3/4	<b>3</b> 7/8 x <b>7</b> 1/2	5M
No. 8 5/8 (Check)	<b>3</b> 5/8 x <b>8</b> 5/8	5M
No. 9	<b>3</b> 7/8 x <b>8</b> 7/8	5M
No. <b>10</b>	<b>4</b> 1/8 x <b>9</b> 1/2	<b>2</b> 1/2 M
No. 11	4 1/2 x 10 3/8	<b>2</b> 1/2 M
No. <b>12</b>	4 3/4 x 11	<b>2</b> 1/2 M
No. <b>14</b>	<b>5</b> x <b>11</b> 1/2	<b>2</b> 1/2 M

#### Standard Window Size & Position

	Window Size:	Left: Bottom:
11 through 6 3/4	1 1/8 x <b>4</b> 1/2	7/8 1/2
Check-A	<b>1</b> 1/8 x <b>4</b> 3/4	5/8 13/16
Check-B	1 x 4	

#### Standard Stock:

White wove 24# (color wove available)

#### **Other Common Stocks:**

White wove 28# (catalog & booklets)
28# and 32# manila (coin, catalog & booklet)
28# and 32# brown kraft (coin envelopes)

## Coin Envelopes: Kraft or Manila

#4	<b>3</b> x <b>4</b> 1/2
#4 1/2	<b>3</b> x <b>4</b> 7/8
#5	<b>2</b> 7/8 x <b>5</b> 1/2
#5 1/2	<b>3</b> 1/8 x <b>5</b> 1/2
#6	<b>3</b> 3/8 x <b>6</b>
#7	<b>3</b> 1/2 x <b>6</b> 1/2

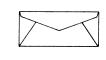
### **Specification Checklist:**

Standard size and/or standard window position? Inside security tint?
Bleed or full face printing?
Printing on back?
Metal clasp?

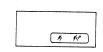
#### **Custom Window:**

Size of window

Position from left and from bottom







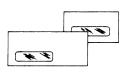
**RIGHT HAND WINDOW** 



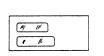
**ONE WAY REMIT** 



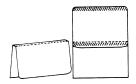
**BARONIAL ENVELOPE** 



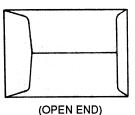
**WINDOW ENVELOPE** 



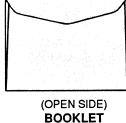
**DOUBLE WINDOW** 

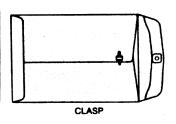


**TWO WAY REMIT** 



CATALOG





# **ENVELOPE STOCK PRODUCTS**

